

Directional valve 4-way/2-position

Q_{max} = 8 gpm, p_{max} = 5000 psi

direct acting, spool type, pneumatical or hydraulical operation Type series: AODV-10-_-4A-...

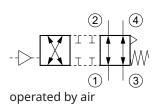


- Screw-in cartridge valve
- For cavity C1040
- All external parts zinc plated, chromited (CrVI-free)
- Installation in threaded port body type B1040
- Hardened precision fitted spool and sleeve provides reliable, long life
- Closed center transition
- The non-corrosive piston assembly allows this valve to operate by air or any type of hydraulic fluid
- Control spool is isolated from hydraulic fluid with high pressure seals

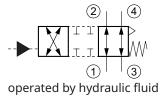
Description

This unit is a four-way, two position, screw-in cartridge style, direct acting spool type, air or hydraulic operated, spring return, hydraulic directional control valve. When pilot piston is not actuated, this valve allows flow between ports 1 to 2 and ports 3 to 4. When pilot

Symbol



piston is pressurized, the spool in this valve is shifted and allows flow between ports 2 to 3 and ports 1 to 4. This valve shifts in a closed center position. Port 1 can be pressurized to 18.5× pilot port pressure.





Technical data

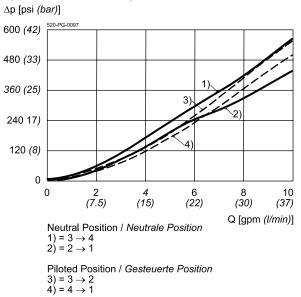
| General Characteristics | Description, value, unit |
|---|---|
| Function group | Directional valve |
| Function | 4-way/2-position |
| Design | Screw-in cartridge valve |
| Controls | pneumatical or hydraulical operation |
| Characteristic | direct acting, spool type |
| Transition/central position of spool/piston | zero or positive overlap (closed) |
| Construction size | SAE 10 / nominal size 8 |
| Thread size | 7/8-14 UNF-2A |
| Mounting attitude | unrestricted |
| Weight | 0.60 lb |
| Cavity acc. factory standard | For cavity C1040 |
| Tightening torque steel | 57.5 ft·lb |
| Tightening torque aluminium | 37.5 ft·lb |
| Tightening torque tolerance | ± 5 % |
| Minimum ambient temperature | - 40 °F |
| Maximum ambient temperature | + 248 °F |
| Surface protection | All external parts zinc plated, chromited (CrVI-free) |
| Available seal types | several seal types available, see ordering code |
| Seal kit order number | NBR: SKN-1042 / FKM: SKV-1042 |

| Hydraulic Characteristics | Description, value, unit |
|--|---|
| Maximum operating pressure | 5000 psi |
| Maximum flow rate | 8 gpm |
| Flow direction | see symbol |
| Hydraulic fluid | All general purpose hydraulic fluids such as MIL-H-5606, SAE- #10, SAE-#20, etc. |
| Minimum fluid temperature | - 13 °F |
| Maximum fluid temperature | + 176 °F |
| Viscosity range | 10 500 mm²/s (cSt) |
| Recommended viscosity range | 20 130 mm²/s (cSt) |
| Minimum fluid cleanliness (cleanlineless class according to ISO 4406:1999) | class 18/16/13 |
| Pilot piston area ratio to system pressure area | 18.5:1 |
| Internal leakage flow rate | 5 cu.in/min at 5000 psi |
| Pilot operating media | air or hydraulic fluid |
| Pilot pressure | pneumatical: 50 250 psi / hydraulical: 50 1000 psi |



Performance graphs

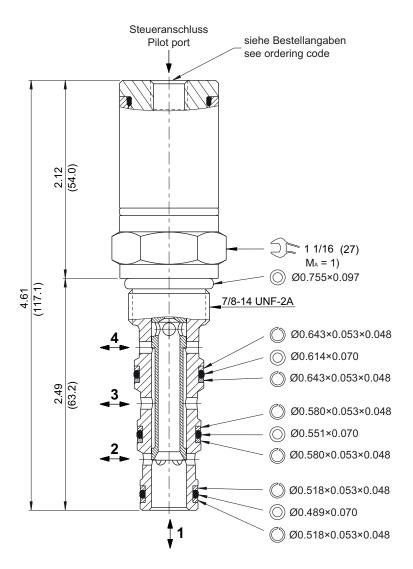
measured with oil viscosity 28.5 mm²/s (cSt)



 $\Delta p = f(Q)$ Pressure drop-flow rate characteristic



Dimensions and sectional view



Installation information



ATTENTION!

Only qualified personnel with mechanical skills may carry out any maintenance work. Generally, the only work that should ever be undertaken is to check, and possibly replace, the seals. When changing seals, oil or grease the new seals thoroughly before fitting them.

NOTE!

The seals are not available individually. The seal kit order number can be found in the chapter "Technical data".



NOTE!

1) When fitting the screw-in cartridge valve, use the specified tightening torque. The value can be found in the chapter "Technical data".



Ordering code

| | | e.g. | AODV - 10 - N - 4A - 0 - 4T |
|------------|--|---------------|-----------------------------|
| AODV 10 | = air or hydraulic operated direction = nominal size SAE 10 / NG 8 | | |
| N V | NBR (nitril-butadien-rubber / BU FKM (fluorocarbon rubber / VITC (special seals - please consult E) | ON) seals | |
| 4A | = spool type A (4-way/2-position) | | |
| 0 | = screw-in cartridge only | | |
| 06TA | = line-mounting body aluminum | SAE #06 ports | |
| 06TS | = line-mounting body steel | SAE #06 ports | |
| 08TA | = line-mounting body aluminum | SAE #08 ports | |
| 08TS | = line-mounting body steel | SAE #08 ports | |
| 1P | = pilot port 1/8" NPTF | | |
| 1B | = pilot port G 1/8" BSPP | | |
| 4T | = pilot port SAE #4 | | |

Related data sheets

| Reference | Description |
|--------------|--------------------------|
| 520-P-000050 | Form tools |
| 520-P-000420 | Cavity C1040 |
| 520-P-000421 | Threaded port body B1040 |

info.us@bucherhydraulics.com

www.bucherhydraulics.com

 $\ensuremath{\mathbb{C}}$ 2022 by Bucher Hydraulics Inc., Elgin, IL 60124, USA

All rights reserved.

Data is provided for the purpose of product description only, and must not be construed as warranted characteristics in the legal sense. The information does not relieve users from the duty of conducting their own evaluations and tests. Because the products are subject to continual improvement, we reserve the right to amend the product specifications contained in this catalogue.