

Directional valve 3-way/2-position

Q_{max} = 36 gpm, p_{max} = 5000 psi direct acting, spool type, hydraulical operation Type series: DCPS-16-_-E-...

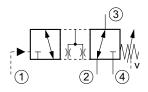


- Screw-in cartridge valve
- For cavity C1640
- All external parts zinc plated, chromited (CrVI-free)
- Installation in threaded port body type B1640
- Hardened precision fitted spool and sleeve provides reliable, long life
- Open center transition
- The spring chamber is vented (V) to atmosphere
- A unibody cage construction provides very low hysteresis, dependable and reliable operation

Description

This unit is a direct acting, screw-in cartridge style, spool type, hydraulic 3-way directional control element, requiring remote pilot actuation. This valve allows flow from port 3 to port 2 with a spring biased spool. Port 4 is blocked. The spool will shift when piloted at port 1 with sufficient pressure to overcome the spring bias and allow flow from port 3 to port 4. "V" spring chamber is vented to atmosphere. This valve shifts in an open center position.

Symbol





Technical data

General Characteristics	Description, value, unit
Function group	Directional valve
Function	3-way/2-position
Design	Screw-in cartridge valve
Controls	hydraulical operation
Characteristic	direct acting, spool type
Transition/central position of spool/piston	zero overlap or underlap (open)
Construction size	SAE 16 / nominal size 12
Thread size	1 5/16-12 UN-2A
Mounting attitude	unrestricted
Weight	1.5 lb
Cavity acc. factory standard	For cavity C1640
Tightening torque steel	97.5 ft·lb
Tightening torque aluminium	72.5 ft·lb
Tightening torque tolerance	± 5 %
Minimum ambient temperature	- 40 °F
Maximum ambient temperature	+ 248 °F
Surface protection	All external parts zinc plated, chromited (CrVI-free)
Available seal types	several seal types available, see ordering code
Seal kit order number	NBR: SKN-1640 / FKM: SKV-1640

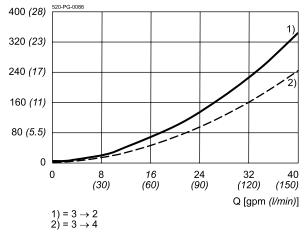
Hydraulic Characteristics	Description, value, unit
Maximum operating pressure	5000 psi
Maximum flow rate	36 gpm
Flow direction	see symbol
Hydraulic fluid	All general purpose hydraulic fluids such as MIL-H-5606, SAE- #10, SAE-#20, etc.
Minimum fluid temperature	- 13 °F
Maximum fluid temperature	+ 176 °F
Viscosity range	10 500 mm²/s (cSt)
Recommended viscosity range	20 130 mm²/s (cSt)
Minimum fluid cleanliness (cleanlineless class according to ISO 4406:1999)	class 18/16/13
Minimum set pressure	60 psi
Maximum set pressure	160 psi
Internal leakage flow rate	5 cu.in/min at 5000 psi
Pilot operating media	hydraulic fluid



Performance graphs

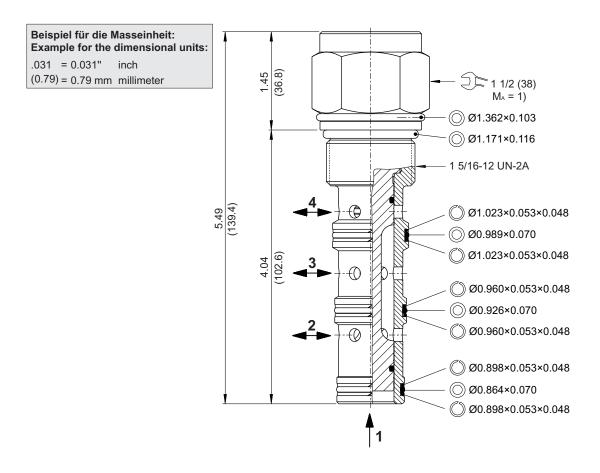
measured with oil viscosity 28.5 mm²/s (cSt)

 $\Delta p = f(Q)$ Pressure drop-flow rate characteristic Δp [psi (bar)]





Dimensions and sectional view



Installation information



ATTENTION!

Only qualified personnel with mechanical skills may carry out any maintenance work. Generally, the only work that should ever be undertaken is to check, and possibly replace, the seals. When changing seals, oil or grease the new seals thoroughly before fitting them.



NOTE!

The seals are not available individually. The seal kit order number can be found in the chapter "Technical data".



NOTE!

1) When fitting the screw-in cartridge valve, use the specified tightening torque. The value can be found in the chapter "Technical data".



Ordering code

		e.g.	DCPS - 16 - N - E - F - 0 - 060
DCPS	= directional control valve, direct a	acting, cartridge design	
16	= nominal size SAE 16 / NG 12		
Ν	= NBR (nitril-butadien-rubber / BU	NA) seals (standard)	
V	= FKM (fluorocarbon rubber / VITC (special seals - please consult E		
Е	= spool type "E"		
F	= fixed (factory set)		
0	= screw-in cartridge only		
12TA	= line-mounting body aluminum	SAE #12 ports	
12TS	= line-mounting body steel	SAE #12 ports	
16TA	= line-mounting body aluminum	SAE #16 ports	
16TS	= line-mounting body steel	SAE #16 ports	
060	= pressure setting bias spring 60 p	osi	
120	= pressure setting bias spring 120	psi	
160	= pressure setting bias spring 160	psi	

Related data sheets

Reference	Description
520-P-000050	Form tools
520-P-000440	Cavity C1640
520-P-000441	Threaded port body B1640

info.us@bucherhydraulics.com

www.bucherhydraulics.com

 $\ensuremath{\mathbb{C}}$ 2022 by Bucher Hydraulics Inc., Elgin, IL 60124, USA

All rights reserved.

Data is provided for the purpose of product description only, and must not be construed as warranted characteristics in the legal sense. The information does not relieve users from the duty of conducting their own evaluations and tests. Because the products are subject to continual improvement, we reserve the right to amend the product specifications contained in this catalogue.