

Check valve Spring loaded check

Q_{max} = 36 gpm, p_{max} = 5000 psi hydraulical operation, poppet type Type series: CVFP-12-...

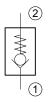


- Screw-in cartridge valve
- For cavity C1220
- All external parts zinc plated, chromited (CrVI-free)
- Installation in threaded port body type B1220
- Wide selection of bias springs allows flexibility for back-pressure application

Description

This unit is a screw-in cartridge style, guided poppet, hydraulic check valve, for use as a blocking or load holding device for high pressure applications. This

Symbol



valve allows free flow from port 1 to port 2 and blocks flow from port 2 to port 1 or holding a load.



Technical data

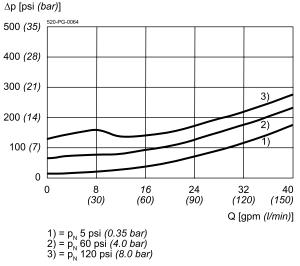
General Characteristics	Description, value, unit
Function group	Check valve
Function	Spring loaded check
Design	Screw-in cartridge valve
Controls	hydraulical operation
Characteristic	poppet type
Construction size	SAE 12 / nominal size 10
Thread size	1 1/16-12 UN-2A
Mounting attitude	unrestricted
Weight	0.50 lb
Cavity acc. factory standard	For cavity C1220
Tightening torque steel	72.5 ft·lb
Tightening torque aluminium	57.5 ft·lb
Tightening torque tolerance	± 5 %
Minimum ambient temperature	- 22 °F
Maximum ambient temperature	+ 248 °F
Surface protection	All external parts zinc plated, chromited (CrVI-free)
Available seal types	several seal types available, see ordering code
Seal kit order number	NBR: SKN-1221 / FKM: SKV-1221

Hydraulic Characteristics	Description, value, unit
Maximum operating pressure	5000 psi
Maximum flow rate	36 gpm
Flow direction	see symbol
Hydraulic fluid	All general purpose hydraulic fluids such as MIL-H-5606, SAE- #10, SAE-#20, etc.
Minimum fluid temperature	- 13 °F
Maximum fluid temperature	+ 176 °F
Viscosity range	10 500 mm²/s (cSt)
Recommended viscosity range	15 250 mm²/s (cSt)
Minimum fluid cleanliness (cleanlineless class according to ISO 4406:1999)	class 18/16/13
Internal leakage flow rate	5 drops/min maximum at 5000 psi



Performance graphs

measured with oil viscosity 28.5 mm²/s (cSt)

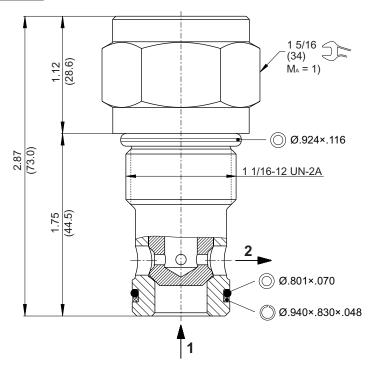


 $\Delta p = f(Q)$ Pressure drop-flow rate characteristic ∆p [psi *(bar)*]



Dimensions and sectional view

Beispiel für die Masseinheit: Example for the dimensional units: .031 = 0.031" inch (0.79) = 0.79 mm millimeter



Installation information



ATTENTION!

Only qualified personnel with mechanical skills may carry out any maintenance work. Generally, the only work that should ever be undertaken is to check, and possibly replace, the seals. When changing seals, oil or grease the new seals thoroughly before fitting them.



NOTE!

The seals are not available individually. The seal kit order number can be found in the chapter "Technical data".



NOTE!

1) When fitting the screw-in cartridge valve, use the specified tightening torque. The value can be found in the chapter "Technical data".



Ordering code

CVFP	= spring loaded check valve	e.g.	CVFP - 12 - N - 0 - 005	
12	= nominal size SAE 12 / NG 10			
N V	 NBR (nitril-butadien-rubber / BUNA) seals (standard) FKM (fluorocarbon rubber / VITON) seals (special seals - please consult BUCHER) 			
0 10TA 10TS 12TA 12TS	 screw-in cartridge only line-mounting body aluminum line-mounting body steel line-mounting body aluminum line-mounting body steel 	SAE #10 ports SAE #10 ports SAE #12 ports SAE #12 ports		
005 015 030 060 120	 opening pressure 5 psi opening pressure 15 psi opening pressure 30 psi opening pressure 60 psi opening pressure 120 psi 			

Related data sheets

Reference	Description
520-P-000050	Form tools
520-P-000130	Cavity C1220
520-P-000131	Threaded port body B1220

info.us@bucherhydraulics.com

www.bucherhydraulics.com

 $\ensuremath{\mathbb{C}}$ 2021 by Bucher Hydraulics Inc., Elgin, IL 60124, USA

All rights reserved.

Data is provided for the purpose of product description only, and must not be construed as warranted characteristics in the legal sense. The information does not relieve users from the duty of conducting their own evaluations and tests. Because the products are subject to continual improvement, we reserve the right to amend the product specifications contained in this catalogue.