

Check valve Spring loaded check

Q_{max} = 10 gpm, p_{max} = 5000 psi hydraulical operation, poppet type Type series: CVPF-08-...

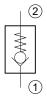


- Screw-in cartridge valve
- For cavity C0820
- All external parts zinc plated, chromited (CrVI-free)
- Installation in threaded port body type B0820
- Wide selection of bias springs allows flexibility for back-pressure application

Description

This unit is a screw-in cartridge style, guided poppet, hydraulic check valve, for use as a blocking or load holding device for high pressure applications. This valve allows free flow from port 1 to port 2 and blocks flow from port 2 to port 1 or holding a load.

Symbol





Technical data

| General Characteristics | Description, value, unit |
|------------------------------|---|
| Function group | Check valve |
| Function | Spring loaded check |
| Design | Screw-in cartridge valve |
| Controls | hydraulical operation |
| Characteristic | poppet type |
| Construction size | SAE 08 / nominal size 5 |
| Thread size | 3/4-16 UNF-2A |
| Mounting attitude | unrestricted |
| Weight | 0.15 lb |
| Cavity acc. factory standard | For cavity C0820 |
| Tightening torque steel | 37.5 ft·lb |
| Tightening torque aluminium | 27.5 ft·lb |
| Tightening torque tolerance | ± 5 % |
| Minimum ambient temperature | - 22 °F |
| Maximum ambient temperature | + 248 °F |
| Surface protection | All external parts zinc plated, chromited (CrVI-free) |
| Available seal types | several seal types available, see ordering code |
| Seal kit order number | NBR: SKN-0821/ FKM: SKV-0821 |

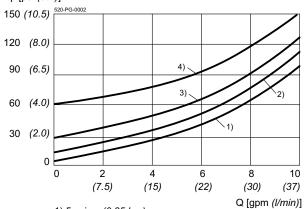
| Hydraulic Characteristics | Description, value, unit |
|--|---|
| Maximum operating pressure | 5000 psi |
| Maximum flow rate | 10 gpm |
| Flow direction | see symbol |
| Hydraulic fluid | All general purpose hydraulic fluids such as MIL-H-5606, SAE-#10, SAE-#20, etc. |
| Minimum fluid temperature | - 13 °F |
| Maximum fluid temperature | + 176 °F |
| Viscosity range | 10 500 mm ² /s (cSt) |
| Recommended viscosity range | 15 250 mm ² /s (cSt) |
| Minimum fluid cleanliness (cleanlineless class according to ISO 4406:1999) | class 18/16/13 |
| Internal leakage flow rate | 5 drops/min maximum at 5000 psi |



Performance graphs

measured with oil viscosity 28.5 mm²/s (cSt)

 $\Delta p = f(Q)$ Pressure drop-flow rate characteristic ∆p [psi (bar)]



^{(0.35} bar) (1 bar) 1) 5 psi

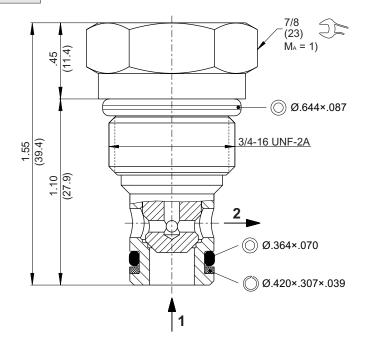
^{2) 15} psi (1 bar) 3) 30 psi (2 bar) 4) 60 psi (4 bar)



Dimensions and sectional view

Beispiel für die Masseinheit: Example for the dimensional units:

.031 = 0.031" inch (0.79) = 0.79 mm millimeter



Installation information



ATTENTION!

Only qualified personnel with mechanical skills may carry out any maintenance work. Generally, the only work that should ever be undertaken is to check, and possibly replace, the seals. When changing seals, oil or grease the new seals thoroughly before fitting them.



NOTE!

1) When fitting the screw-in cartridge valve, use the specified tightening torque. The value can be found in the chapter "Technical data".

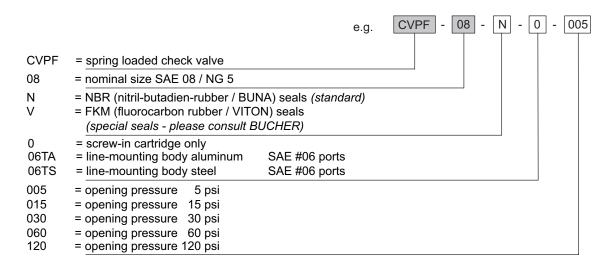


NOTE!

The seals are not available individually. The seal kit order number can be found in the chapter "Technical data".



Ordering code



Related data sheets

| Reference | Description |
|--------------|--------------------------|
| 520-P-000050 | Form tools |
| 520-P-000110 | Cavity C0820 |
| 520-P-000111 | Threaded port body B0820 |

info.us@bucherhydraulics.com

www.bucherhydraulics.com

© 2021 by Bucher Hydraulics Inc., Elgin, IL 60124, USA

All rights reserved.

Data is provided for the purpose of product description only, and must not be construed as warranted characteristics in the legal sense. The information does not relieve users from the duty of conducting their own evaluations and tests. Because the products are subject to continual improvement, we reserve the right to amend the product specifications contained in this catalogue.