

Threaded subplates, ISO Size 05

 Q_{max} = 140 l/min, p_{max} 350 bar With integral pressure-relief cartridge, port thread G1/2" Series GPC-1012 + DVPA-1... / GPC-1012 + WUVP_C-1...



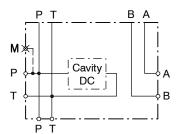
1 Description

Series GPC-1012... threaded-port subplates with size 05 interface to ISO 4401-05-04 are furnished with our cavity type DC. The subplates can be supplied with or without pressure-relief cartridge, which relieves from $P \rightarrow T$. We fit our size 10 pressure-relief cartridges, which have been proven over many years of service and are available as manually adjusted or electrically operated models. For further technical information, please refer to the data sheet for the respective pressure-relief valve. Ports P, A, B and T with

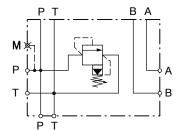
- All-purpose unit with a multitude of uses
- Size 05 interface to ISO 4401-05-04
- Pressure-relief function from $P \rightarrow T$
- · With manual adjustment or electrical operation
- Ports P, A, B and T G1/2"
- Pressure-gauge port G1/4"
- · Available with hand-knob or tamper-proof cap
- · Exposed cartridge parts with zinc-nickel plating
- · Steel subplate, zinc phosphated

G1/2" thread are located on the sides. Alternative P and T ports (G1/2") are provided on the bottom of the subplate. A G1/4" side port for a pressure gauge is also provided. This port is plugged when the subplate is shipped. The threaded-port subplate is made of steel and is zinc phosphated. All external parts of the cartridge are zinc-nickel plated to DIN 50 979 and are thus suitable for use in the harshest operating environments.

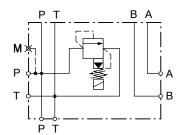
1 Symbol



GPC-1012-0 (without cartridge)



GPC-1012-0 + DVPA-1...



GPC-1012-0 + WUVP_C-1...

2 Technical data

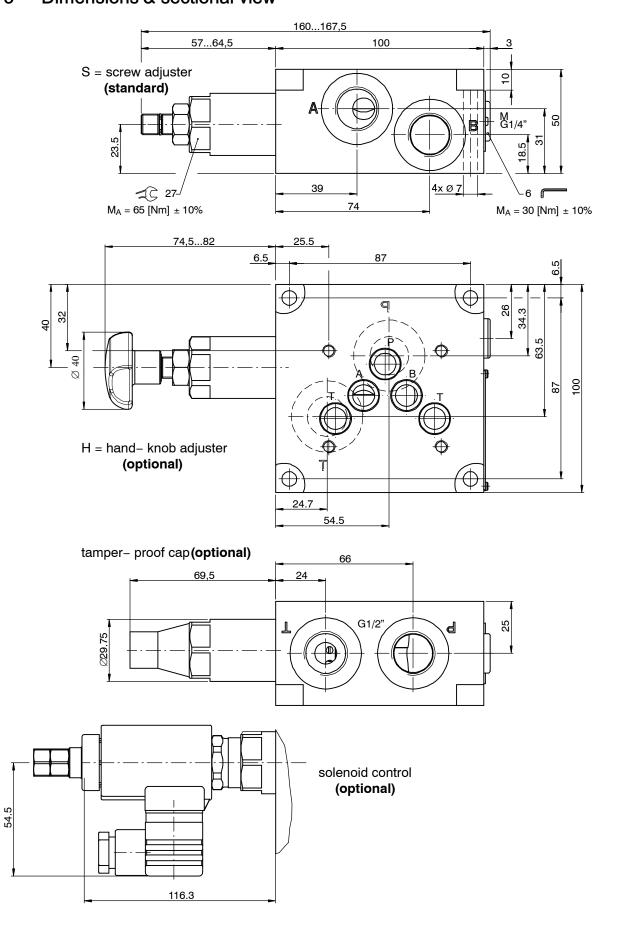
General characteristics	Description, value, unit
Maximum operating pressure	350 bar
Maximum flow rate	140 l/min
Hydraulic fluid	HL and HLP mineral oil to DIN 51 524; for other fluids, please contact BUCHER
Mounting method	4 mounting holes for M6 cap screws
Size	Cavity type DC for cartridge valve
Weight	GPC-1012-0 3.05 kg GPC-1012-0 + DVPA-1 3.30 kg GPC-1012-0 + WUVP_C-1 3.80 kg
Mounting attitude	unrestricted

Reference: 400-P-744501-EN-02

Issue: 04.2018 1/4



3 Dimensions & sectional view





4 Performance graphs



IMPORTANT!

Detailed performance data and other hydraulic characteristics can be found in the data sheet for the pressure-relief cartridge that is fitted (data sheet no. 400-P-280101-E or 400-P-290101-E).




ATTENTION!

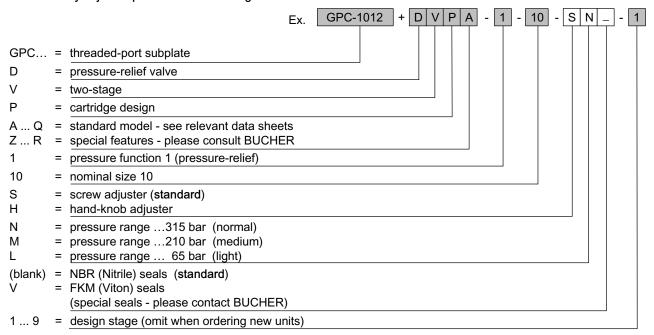
The performance figures in the data sheet for the cartridge valve refer just to the cartridge itself. Take into account the additional pressure drop in the body into which it is fitted.

5 Ordering code

Without cartridge



With manually adjusted pressure-relief cartridge



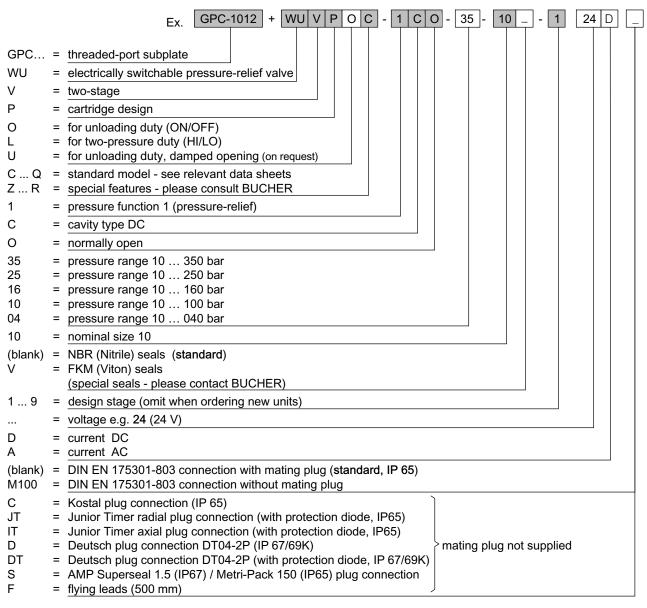


IMPORTANT!

When required, the tamper-proof cap (the adjustment seal) must be ordered separately in plain language.

BUCHER hydraulics

With electrically operated pressure-relief cartridge



6 Related data sheets

Reference	(Old no.)	Description
400-P-050101	(i-41)	Size 05 interface to ISO 4401-05-04
400-P-060111	(i-45.1)	Cavity type DC
400-P-280101	(D-4.31)	Pressure-relief cartridge valve, size 10, series DVPA-1-10
400-P-290101		Electrically operated pressure-relief cartridge, size 10, series WUVP_C-1
400-P-120110		Coils for screw-in cartridge valves

info.ch@bucherhydraulics.com

www.bucherhydraulics.com

© 2018 by Bucher Hydraulics AG Frutigen, CH-3714 Frutigen All rights reserved.

Data is provided for the purpose of product description only, and must not be construed as warranted characteristics in the legal sense. The information does not relieve users from the duty of conducting their own evaluations and tests. Because the products are subject to continual improvement, we reserve the right to amend the product specifications contained in this catalogue.

Classification: 430.335.320.-.-.