

Lock valve Spring-loaded non-return valve

 Q_{max} = 50 l/min, p_{max} = 350 bar

ball type

Type series: RKVE-G-06-__-VD



- Screw-in cartridge valve
- Exceptionally high Qmax with extremely low Δp
- No soft seal, thus not depending on temperature and pressure fluid
- Virtually leak-proof in closed condition
- Compact, customary cavity type

Description

The spherical poppet-type check valve of the RKVE-VD series is characterized by very high pressure load capacity and extremely low Δp. Compared with the RKVE, the permissible flow rate for the RKVE...-VD valve series has been increased by 50% for the same pressure differential. Therefore, it is possible to use a smaller valve in many cases, which in turn has a positive effect on costs and installation space. The valve has a cutting edge for metal-to-metal sealing. By eliminating the soft seal, the valve can be applied without regard to temperature and pressure fluid.

The spring-loaded spherical poppet-type check valve is very robust, extremely leak-proof and insensitive to contamination. Valve seat, poppet and body are hardened. The properties of the sealing faces have been enhanced by precision mechanical processing. The hydraulic volume flow is blocked in the screw-in direction (B to A) and is released in the opposite direction. The valve is available in nominal sizes 04, 06, 08, 10 and 16 and with soft seal also available in nominal sizes 25, 32 and 40.

Symbol





Technical data

| General characteristics | Description, value, unit |
|-------------------------|--------------------------------|
| Function group | Lock valve |
| Function | Spring-loaded non-return valve |
| Design | Screw-in cartridge valve |
| Characteristic | ball type |
| Construction size | nominal size 06 |
| Thread size | G 1/4" |
| Mounting attitude | unrestricted |
| Weight | 0.007 kg |
| Tightening torque steel | 20 Nm |

| Hydraulic characteristics | Description, value, unit |
|---|--|
| Maximum operating pressure | 350 bar |
| Maximum flow rate | 50 l/min |
| Nominal flow rate | 25 l/min |
| Flow direction | see symbol |
| Hydraulic fluid | HL and HLP mineral oil according to DIN 51 524; other fluids on request! |
| Minimum fluid temperature | - 30 °C |
| Maximum fluid temperature | + 120 °C |
| Viscosity range | 10 500 mm ² /s (cSt) |
| Minimum fluid cleanliness (cleanlineless class according to ISO 4406:1999) | class 20/18/15 |
| Opening pressure | 0.2 / 0.5 / 1.0 bar |



NOTE!

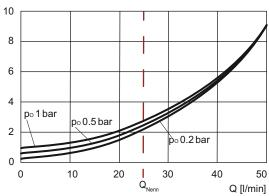
For other values please contact Bucher Hydraulics.

Performance graphs

measured with oil viscosity 33.0 mm²/s (cSt)

 Δp = f (Q) Pressure drop-flow rate characteristic

 Δp [bar]

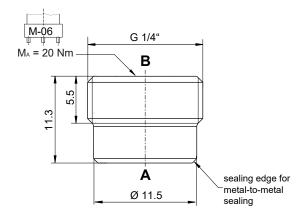




Dimensions and sectional view

RKVE-G-06-_-VD

The dimensions specified apply to the mounted state.



For cavity REG-02

Installation information



IMPORTANT!

When fitting the screw-in cartridge valve, use the specified tightening torque. The value can be found in the chapter "Technical data". Orifices or nozzles are to be placed after the check valve. If this is not possible, a right-angled bore must be designated between the check valve and the nozzle. (see data sheet 170-P-059000). Suitable fitting tools are available at Bucher Hydraulics (see data sheet 170-P-051600).



ATTENTION!

When fitting the valve, make sure that it is firmly seated on the sealing surface and that it is not deformed by the use of excessive force.

Application Notes



NOTE!

The maximum operating pressure must not be exceeded even when pressure peaks occur. In applications such as accumulator circuits, where sudden pressure can be applied to the valve in the free- flow direction, ensure that the specified flow ratings are not exceeded. Buyers bear the sole responsibility for ensuring that the valve is suitable for their applications and must be substantiated by trials or testing, if necessary.

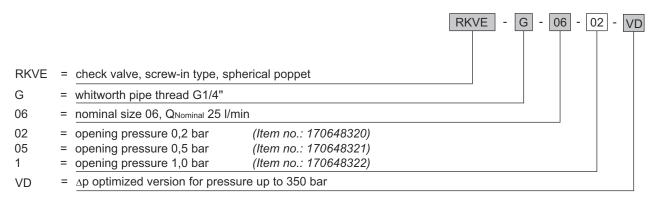


ATTENTION!

The valves are only suitable for pressure relief in the opening direction to a limited extent. (if necessary, please consult Bucher Hydraulics).



Ordering code



Related data sheets

| Reference | Description |
|--------------|--|
| 170-P-059000 | Using nozzles or orifices before a Check Valve |
| 170-P-051600 | Mounting tool for check valves RKVE and RV |
| 170-P-080011 | Cavity REG-02-06 |

info.de@bucherhydraulics.com

www.bucherhydraulics.com

Reference: 170-P-051302-EN-03/06.2025

© 2025 by Bucher Hydraulics Dachau GmbH, 85221 Dachau, Germany

All rights reserved.

Data is provided for the purpose of product description only, and must not be construed as warranted characteristics in the legal sense. The information does not relieve users from the duty of conducting their own evaluations and tests. Because the products are subject to continual improvement, we reserve the right to amend the product specifications contained in this catalogue.